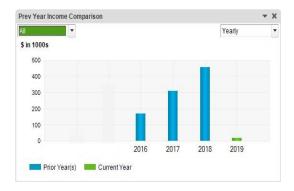


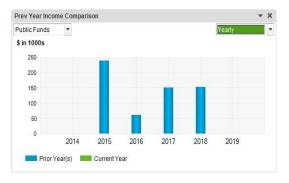
2018 Update



Card Holders: 3,409 New cards issued: 203 Holdings: 26,781 Check outs: 40,286

WiFi clients: 5,017 sessions Computer usage: 5,154 sessions

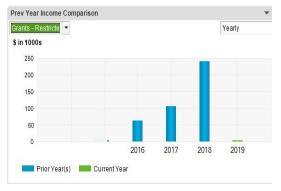
Door count: 52,110 Staff hours: 6,074 Volunteer hours: 1,973



Funding from the tax levy and Town and Village contracts has stayed steady. (We received both 2015 and 2016 tax levy payments in 2015)



Our Annual Appeal began in 2015. In 2017 and 2018 an anonymous donor provided a \$10,000 challenge match.



Our biggest grants have been for construction: 48K, 99K and 130K; all matched by private donors.

Other 2018 grants include:

Stewart's for Summer Reading, Southern Adirondack Library System for Adult Literacy, PBS for Great American Read activities, LARAC for a community dance and writing workshops, DHPSNY for Gill Room upgrades and the Home for Aged Women for Large Type books .



2018 Update

2018 Income and Expenses

Income	
4001 · Grants - Restricted Income	241,156.88
4002 · Grants-Unrestricted Income	2,075.00
4003 · Contributions	
4003.01 · Chase Trust	14,498.88
4003.02 · Donations	2,460.36
Total 4003 · Contributions	16,959.24
Total 4004 · Fundraising	18,961.88
4006 · Public Funds	
4006.01 · Town of Greenwich	43,350
4006.02 · Village of Greenwich	14,000
4600.03 · Greenwich School	95,252
Total 4006 · Public Funds	152,602
Total 4500 · Library Services	5,818.29
4600 · Rental Income	11,400.00
Total 4700 · Taxable Sales	2,518.25
4800 · Interest Income	75.59
4900 · Misc Income	2,954.57
Total Income	454,521
Gross Profit	
Expense	
Total 5000 · Library Operations	47,045
Total 5100 · Library Materials	21,660.43
Total 5200 · Personnel/Payroll	118,536.56
Total 5300 · SALS	10,166.78
5350. · Program Expense	19,709.99
Total 5500 · Occupancy	68,996.83
Total 5600 · Rental Property	12,812.22
Total 65100 · 7000 Other Types of Expenses	1,949.89
Total Expense	300,877.75
Net Income	153,534.95

Net income amounts are grants and fundraising proceeds earmarked for 2019 construction projects and programming.



2018 Update

Greenwich Free Library 2019 Budget

Income		
	3100 Donations	5,000
	3190 Book Replacement and other	5,400
	Total 3200 Taxable Sales	1,300
	8110 Town of Greenwich	43,350
	8120 Village of Greenwich	14,000
	8130 Greenwich School	99,837
	8140 Rental Property	10,080
	8150 NY State Aid	1,500
	9110 Chase Trust	16,000
	9120 Grants-Unrestricted Income	2,500
	9122 Grants - Restricted Income	30,000
	Total 9130 Fundraising	30,000
	9150 Interest Income	75
	9160 Misc Income	1,250
Total Income		260,292
Expense		
	Total 2000 Building/Property	30,140
	Total 3000 Library	26,575
	4000 Personnel/Payroll	
	4100 Librarian Salary	47,000
	Total 4000 Personnel/Payroll	149,753
	Total 5000 SALS	13,700
	Total 6000 Services	8,375
	Total 7000 Other Types of Expenses	1,600
	9125 Restricted Grants	30,000
		307,143
Total Expense		260,143